G51L0C-P02MPN0-0000

series_I

type_g5

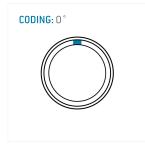


General information

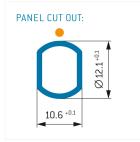
Part number	G51L0C-P02MPN0-0000
Termination	solder
Size	1
Locking principle	break, push
Coding	0 __ key




Illustrations may differ from original product.
Dimensions, unless otherwise specified, in mm.









The pin layout corresponds to the view on the termination area

Contact insert description

Number of contacts	2
Contact type	pins
Contact diameter	13mm
Insulator material	peek
Wire cross section	18_awg
Termination	solder
Termination diameter	14mm

reverse_gender_on_request

Technical information

Max. creepage and air clearance distance	10 __ mm	11_mm
Nominal current single contact	15_a	iec_60512_5_2
Nominal current insert	15 A	vde_0298_4
Test voltage	165_kv_ac	sae_13441
safety_text		

Mechanical and environmental data

Degree of protection*	ip50
Operating temperature	40_120_c
Mating cycles	5000

Material and surface treatments

Housing	m_chrome	
Contact	cu_alloy_gold	
safety_text_2 ul_text		
illustrative text		