


## MICO electronic circuit protection, 4 CHANNELS

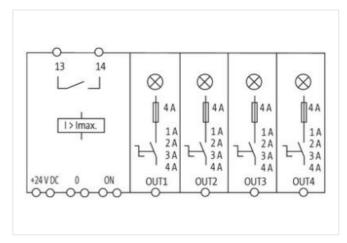
IN: 24 V DC OUT: 24 V DC / 1-2-3-4 A CL2

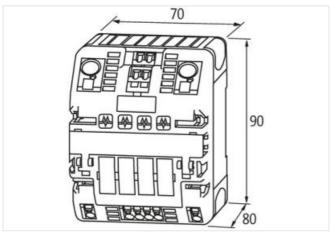
MICO 4.4 4 channels Current adjustment 1, 2, 3, 4 A

## **Link to Product**

## Illustration







Product may differ from Image













Commercial data		
ECLASS-6.0	27371802	
ECLASS-6.1	27371802	
ECLASS-7.0	27371802	
ECLASS-8.0	27371802	
ECLASS-9.0	27371802	
ECLASS-10.1	27371802	
-		



stay connected

ECLASS-11.1	27371802
ECLASS-12.0	27371802
ETIM-5.0	EC001440
customs tariff number	85363010
GTIN	4048879064866
Packaging unit	1
Electrical data   Input	
Input voltage DC	24 V
Input voltage DC min.	18 V
Input voltage DC max.	30 V
ON input voltage control inputs min.	10 V
ON input voltage control inputs max.	30 V
ON pulse length control inputs high min.	20 ms
Total current bridge set max.	40 A
-	
Electrical data   Output	
Switch-on capacity per channel max.	20 mF
Switching voltage AC max.	30 V
Switching voltage DC max.	30 V
Switching current max.	100 mA
Installation	
Connection cross-section inputs max.	16 mm <sup>2</sup>
Connection cross-section outputs max.	4 mm <sup>2</sup>
Connection cross-section control inputs / control outputs max.	2,5 mm²
Mechanical data   Mounting data	
Mounting method	geschnappt
Suitable for mounting type	Mounting rail TH35, (EN 60715)
Height	90 mm
Width	70 mm
Depth	80 mm
Environmental characteristics   Climatic	
Operating temperature min.	0 °C
Operating temperature max.	55 °C
Storage temperature min.	-40 °C
Storage temperature max.	80 °C
Connection type 11	
Family construction form	Bridging Contact
Gender	female
Color contact carrier	black
No. of poles	1
PIN 1	24 V DC
Family construction form	Bridging Contact
i amily constituction form	female
Gender	remaie
Gender Color contact carrier	black
Color contact carrier	black
Color contact carrier No. of poles	1
Color contact carrier  No. of poles  PIN 1	1 0 V
Color contact carrier  No. of poles  PIN 1  Family construction form	1 0 V Bridging Contact
Color contact carrier  No. of poles  PIN 1  Family construction form  Gender	1 0 V Bridging Contact female
Color contact carrier  No. of poles  PIN 1  Family construction form  Gender  Color contact carrier	1 0 V Bridging Contact female black
Color contact carrier  No. of poles  PIN 1  Family construction form  Gender  Color contact carrier  No. of poles	1 0 V Bridging Contact female black 2
Color contact carrier  No. of poles  PIN 1  Family construction form  Gender  Color contact carrier	1 0 V Bridging Contact female black



Family construction form	Bridging Contact
Gender	female
Color contact carrier	black
No. of poles	2
PIN 1	On
PIN 2	14
Connection	Spring clamp terminals FK
Family construction form	terminal
Gender	female
Color contact carrier	green
No. of poles	1
PIN 1	24 V DC
Connection	Spring clamp terminals FK
Family construction form	terminal
Gender	female
Color contact carrier	green
No. of poles	1
PIN 1	0 V
Connection	Spring clamp terminals FK
Family construction form	terminal
Gender	female
Color contact carrier	green
No. of poles	2
PIN 1	Out 1
PIN 2	Out 1
Connection	Spring clamp terminals FK
Family construction form	terminal
Gender	female
Color contact carrier	female green
Color contact carrier  No. of poles	green 2
No. of poles PIN 1	green 2 Out 2
No. of poles PIN 1 PIN 2	green 2 Out 2 Out 2
Color contact carrier  No. of poles  PIN 1  PIN 2  Connection	green 2 Out 2 Out 2 Spring clamp terminals FK
Color contact carrier  No. of poles  PIN 1  PIN 2  Connection  Family construction form	green 2 Out 2 Out 2 Spring clamp terminals FK terminal
Color contact carrier  No. of poles  PIN 1  PIN 2  Connection  Family construction form  Gender	green 2 Out 2 Out 2 Spring clamp terminals FK
Color contact carrier  No. of poles  PIN 1  PIN 2  Connection  Family construction form  Gender  Color contact carrier	green 2 Out 2 Out 2 Spring clamp terminals FK terminal female green
Color contact carrier  No. of poles  PIN 1  PIN 2  Connection  Family construction form  Gender  Color contact carrier  No. of poles	green 2 Out 2 Out 2 Spring clamp terminals FK terminal female green 2
Color contact carrier  No. of poles  PIN 1  PIN 2  Connection  Family construction form  Gender  Color contact carrier  No. of poles  PIN 1	green 2 Out 2 Out 2 Spring clamp terminals FK terminal female green 2 Out 3
Color contact carrier  No. of poles  PIN 1  PIN 2  Connection  Family construction form  Gender  Color contact carrier  No. of poles  PIN 1  PIN 2	green 2 Out 2 Out 2 Spring clamp terminals FK terminal female green 2 Out 3 Out 3
Color contact carrier  No. of poles  PIN 1  PIN 2  Connection  Family construction form  Gender  Color contact carrier  No. of poles  PIN 1  PIN 2  Connection	green 2 Out 2 Out 2 Spring clamp terminals FK terminal female green 2 Out 3 Out 3 Spring clamp terminals FK
Color contact carrier  No. of poles  PIN 1  PIN 2  Connection  Family construction form  Gender  Color contact carrier  No. of poles  PIN 1  PIN 2  Connection  Family construction form	green 2 Out 2 Out 2 Spring clamp terminals FK terminal female green 2 Out 3 Out 3 Spring clamp terminals FK
Color contact carrier  No. of poles  PIN 1  PIN 2  Connection  Family construction form  Gender  Color contact carrier  No. of poles  PIN 1  PIN 2  Connection  Family construction form  Gender	green  2 Out 2 Out 2 Spring clamp terminals FK terminal female green 2 Out 3 Out 3 Spring clamp terminals FK terminal female
Color contact carrier  No. of poles  PIN 1  PIN 2  Connection  Family construction form  Gender  Color contact carrier  No. of poles  PIN 1  PIN 2  Connection  Family construction form  Gender  Color contact carrier	green 2 Out 2 Out 2 Spring clamp terminals FK terminal female green 2 Out 3 Out 3 Spring clamp terminals FK terminal female green
Color contact carrier  No. of poles  PIN 1  PIN 2  Connection  Family construction form  Gender  Color contact carrier  No. of poles  PIN 1  PIN 2  Connection  Family construction form  Gender  Color contact carrier  No. of poles  PIN 1  PIN 2  Connection  Family construction form  Gender  Color contact carrier  No. of poles	green 2 Out 2 Out 2 Spring clamp terminals FK terminal female green 2 Out 3 Out 3 Spring clamp terminals FK terminal female
Color contact carrier  No. of poles  PIN 1  PIN 2  Connection  Family construction form  Gender  Color contact carrier  No. of poles  PIN 1  PIN 2  Connection  Family construction form  Gender  Color contact carrier  No. of poles  PIN 1  PIN 2  Connection  Family construction form  Gender  Color contact carrier  No. of poles  PIN 1	green 2 Out 2 Out 2 Spring clamp terminals FK terminal female green 2 Out 3 Out 3 Spring clamp terminals FK terminal female green 2 Out 3 Out 3 Spring clamp terminals FK terminal female green 2 Out 4
Color contact carrier  No. of poles  PIN 1  PIN 2  Connection  Family construction form  Gender  Color contact carrier  No. of poles  PIN 1  PIN 2  Connection  Family construction form  Gender  Color contact carrier  No. of poles  PIN 1  PIN 2  Connection  Family construction form  Gender  Color contact carrier  No. of poles  PIN 1  PIN 2	green 2 Out 2 Out 2 Spring clamp terminals FK terminal female green 2 Out 3 Out 3 Spring clamp terminals FK terminal female green 2 Out 4 Out 4 Out 4
Color contact carrier  No. of poles  PIN 1  PIN 2  Connection  Family construction form  Gender  Color contact carrier  No. of poles  PIN 1  PIN 2  Connection  Family construction form  Gender  Color contact carrier  No. of poles  PIN 1  PIN 2  Connection  Family construction form  Gender  Color contact carrier  No. of poles  PIN 1  PIN 2  Connection	green  2 Out 2 Out 2 Spring clamp terminals FK terminal female green 2 Out 3 Out 3 Spring clamp terminals FK terminal female green 2 Out 4 Spring clamp terminals FK
Color contact carrier  No. of poles  PIN 1  PIN 2  Connection  Family construction form  Gender  Color contact carrier  No. of poles  PIN 1  PIN 2  Connection  Family construction form  Gender  Color contact carrier  No. of poles  PIN 1  PIN 2  Connection  Family construction form  Gender  Color contact carrier  No. of poles  PIN 1  PIN 2  Connection  Family construction form	green 2 Out 2 Out 2 Spring clamp terminals FK terminal female green 2 Out 3 Out 3 Spring clamp terminals FK terminal female green 2 Out 4 Out 4 Spring clamp terminals FK terminal
Color contact carrier  No. of poles  PIN 1  PIN 2  Connection  Family construction form  Gender  Color contact carrier  No. of poles  PIN 1  PIN 2  Connection  Family construction form  Gender  Color contact carrier  No. of poles  PIN 1  PIN 2  Connection  Family construction form  Gender  Color contact carrier  No. of poles  PIN 1  PIN 2  Connection  Family construction form  Gender  Gender	green 2 Out 2 Out 2 Spring clamp terminals FK terminal female green 2 Out 3 Out 3 Spring clamp terminals FK terminal female green 2 Out 4 Out 4 Spring clamp terminals FK terminal female
Color contact carrier  No. of poles  PIN 1  PIN 2  Connection  Family construction form  Gender  Color contact carrier  No. of poles  PIN 1  PIN 2  Connection  Family construction form  Gender  Color contact carrier  No. of poles  PIN 1  PIN 2  Connection  Family construction form  Gender  Color contact carrier  No. of poles  PIN 1  PIN 2  Connection  Family construction form  Gender  Color contact carrier	green 2 Out 2 Spring clamp terminals FK terminal female green 2 Out 3 Out 3 Spring clamp terminals FK terminal female green 2 Out 4 Out 4 Spring clamp terminals FK terminal female green
Color contact carrier  No. of poles  PIN 1  PIN 2  Connection  Family construction form  Gender  Color contact carrier  No. of poles  PIN 1  PIN 2  Connection  Family construction form  Gender  Color contact carrier  No. of poles  PIN 1  PIN 2  Connection  Family construction form  Gender  Color contact carrier  No. of poles  PIN 1  PIN 2  Connection  Family construction form  Gender  Color contact carrier  No. of poles	green 2 Out 2 Out 2 Spring clamp terminals FK terminal female green 2 Out 3 Out 3 Spring clamp terminals FK terminal female green 2 Out 4 Out 4 Spring clamp terminals FK terminal female green 2 Out 4 Out 4 Spring clamp terminals FK terminal female green 2 Out 4 Out 4 Spring clamp terminals FK terminal female green 4
Color contact carrier  No. of poles  PIN 1  PIN 2  Connection  Family construction form  Gender  Color contact carrier  No. of poles  PIN 1  PIN 2  Connection  Family construction form  Gender  Color contact carrier  No. of poles  PIN 1  PIN 2  Connection  Family construction form  Gender  Color contact carrier  No. of poles  PIN 1  PIN 2  Connection  Family construction form  Gender  Color contact carrier  No. of poles  PIN 1  PIN 2  Connection  Family construction form  Gender  Color contact carrier  No. of poles  PIN 1	green 2 Out 2 Out 2 Spring clamp terminals FK terminal female green 2 Out 3 Out 3 Spring clamp terminals FK terminal female green 2 Out 4 Out 4 Spring clamp terminals FK terminal female green 2 Out 4 Out 4 Out 4 Spring clamp terminals FK terminal female green 2 Out 4 Out 4 Out 4 Spring clamp terminals FK terminal female green 4 On
Color contact carrier  No. of poles  PIN 1  PIN 2  Connection  Family construction form  Gender  Color contact carrier  No. of poles  PIN 1  PIN 2  Connection  Family construction form  Gender  Color contact carrier  No. of poles  PIN 1  PIN 2  Connection  Family construction form  Gender  Color contact carrier  No. of poles  PIN 1  PIN 2  Connection  Family construction form  Gender  Color contact carrier  No. of poles	green 2 Out 2 Out 2 Spring clamp terminals FK terminal female green 2 Out 3 Out 3 Spring clamp terminals FK terminal female green 2 Out 4 Out 4 Spring clamp terminals FK terminal female green 2 Out 4 Out 4 Spring clamp terminals FK terminal female green 2 Out 4 Out 4 Spring clamp terminals FK terminal female green 4



PIN 4 14

## **Mouser Electronics**

**Authorized Distributor** 

Click to View Pricing, Inventory, Delivery & Lifecycle Information:

Murrelektronik:

9000-41034-0100400