

Description

The WSF45P10DN56 uses advanced trench technology and design to provide excellent RDS(ON) with low gate charge. It can be used in a wide variety of applications.

\Box	21	٠.	ro	•
ге	at	·u	гe	5

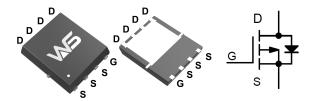
- Super high dense cell design
- Advanced trench process technology
- Reliable and rugged
- High density cell design for ultra low On-Resistance

BVDSS	RDS(ON) ID	
-100V	62 m Ω	-27.5A

Application

 Portable equipment and battery powered systems

DFN5X6-8 Pin Configuration



Absolute Maximum Ratings @TA=25℃ unless otherwise noted

Symbol	Parameter		Ratings	Unit
Voss	Drain-Source Voltage		-100	V
Vgss	Gate-Source Voltage		±20	V
lo	Drain Current (Continuous) *C	Tc=25°C	-27.5	А
		Tc=100°C	-17.4	
Ідм	Drain Current (Pulse) *B		-110	А
Po	Power Dissipation	Tc=25°C	104	W
TJ/Tstg	Operating Temperature/ Storage Temperature		-55~150	$^{\circ}$

Thermal Resistance Ratings

Symbol	Parameter		Maximum	Unit	
RthJC	Maximum Junction-to-Case (Drain) *A	Steady State	1.2	°C/W	



Electrical Characteristics @T_A=25°C unless otherwise noted

Symbol	Parameter	Test Conditions	Min	Тур	Max	Unit
V(BR)DSS	Drain-Source Breakdown Voltage	Vgs = 0V, ID= -250µA	-100			V
Ipss	Zero Gate Voltage Drain Current	V _{DS} = -80V, V _{GS} = 0V			-1	μΑ
V _{GS(TH)}	Gate Threshold Voltage	Vgs = Vps, Ips= -250µA	-1		-2.5	V
lgss	Gate Leakage Current	Vgs= 20V, Vps=0V			100	nA
RDS(on)		V _{GS} = -10V, I _D = -20A		62	81	mΩ
RDS(on)	Drain-Source On-state Resistance	Vgs = -6V, ID = -15A		65	84.5	mΩ
RDS(on)		V _G S = -4.5V, I _D = -15A		70	91	mΩ
VsD	Diode Forward Voltage	Isp= -1A , Vgs=0V			-1.2	V
ls	Diode Forward Current *C	Tc =25°C			-27.5	Α
Qg	Total Gate Charge	-V _G s=-10V.		75		nC
Qgs	Gate-Source Charge	V _{DS} =-10V, V _{DS} =-80V, I _D =-18A		9		nC
Qgd	Gate-Drain Charge			18		nC
t d (on)	Turn-on Delay Time	Vgs=-10V, Vps=-50V, Ip=-18A, Rg=3.3R		17		ns
tr	Turn-on Rise Time			6		ns
td(off)	Turn-off Delay Time			75		ns
tf	Turn-Off Fall Time			10		ns
Ciss	Input Capacitance	V _{DS} =-50V, V _{GS} =0V, f=1.0MHz		2590		pF
Coss	Output Capacitance			320		pF
Crss	Reverse Transfer Capacitance			45		pF

Note:

A: The value of ReJA is measured with the device mounted on 1in2 FR-4 board with 2oz. Copper, in a still air environment

with TA=25 $^{\circ}$ C. The value in any given application depends on the user's specific board design.

- B: Repetitive rating, pulse width limited by junction temperature.
- C: The current rating is based on the t≤ 10s junction to ambient thermal resistance rating.
- D: Pulse Test: Pulse Wide≤ 300µs, Duty Cycle≤ 2%.



Typical Performance Characteristics ((TJ = 25 °C, unless otherwise noted))

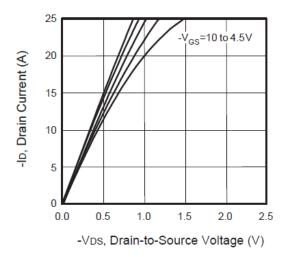


Figure 1. Output Characteristics

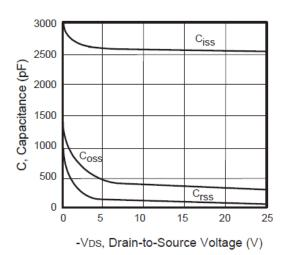


Figure 3. Capacitance

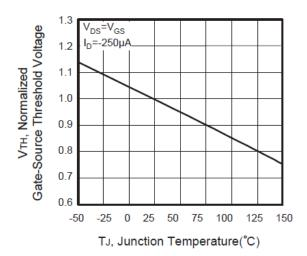


Figure 5. Gate Threshold Variation with Temperature

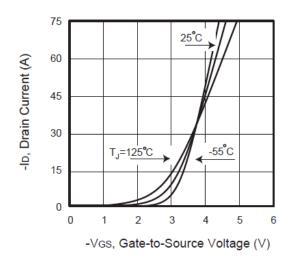


Figure 2. Transfer Characteristics

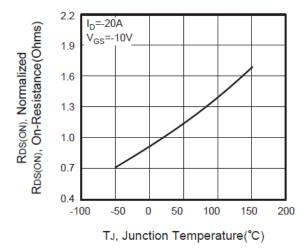


Figure 4. On-Resistance Variation with Temperature

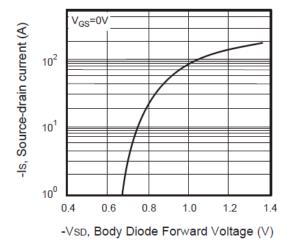


Figure 6. Body Diode Forward Voltage Variation with Source Current



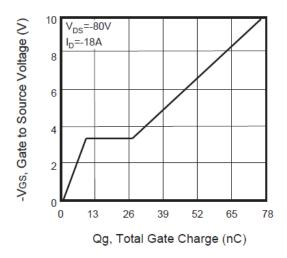


Figure 7. Gate Charge

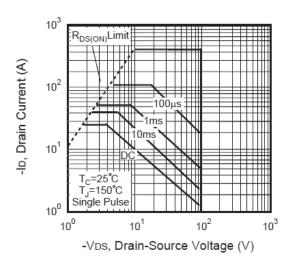


Figure 8. Maximum Safe Operating Area

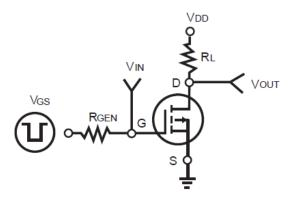


Figure 9. Switching Test Circuit

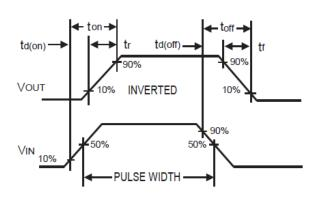


Figure 10. Switching Waveforms

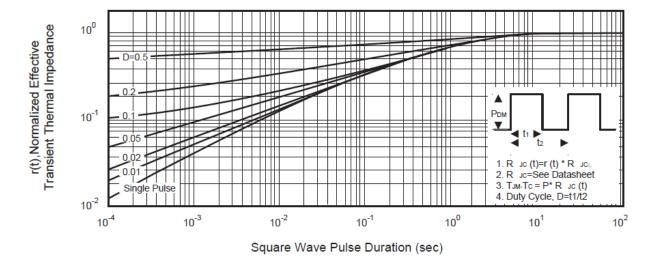


Figure 11. Normalized Thermal Transient Impedance Curve



Attention

- 1, Any and all Winsok power products described or contained herein do not have specifications that can handle applications that require extremely high levels of reliability, such as life-support systems, aircraft's control systems, or other applications whose failure can be reasonably expected to result in serious physical and/or material damage. Consult with your Winsok power representative nearest you before using any Winsok power products described or contained herein in such applications.
- 2, Winsok power assumes no responsibility for equipment failures that result from using products at values that exceed, even momentarily, rated values (such as maximum ratings, operating condition ranges, or other parameters) listed in products specifications of any and all Winsok power products described or contained herein.
- 3, Specifications of any and all Winsok power products described or contained herein stipulate the performance, characteristics, and functions of the described products in the independent state, and are not guarantees of the performance, characteristics, and functions of the described products as mounted in the customer's products or equipment. To verify symptoms and states that cannot be evaluated in an independent device, the customer should always evaluate and test devices mounted in the customer's products or equipment.
- 4, Winsok power Semiconductor CO., LTD. strives to supply high-quality high-reliability products. However, any and all semiconductor products fail with some probability. It is possible that these probabilistic failures could give rise to accidents or events that could endanger human lives that could give rise to smoke or fire, or that could cause damage to other property. When designing equipment, adopt safety measures so that these kinds of accidents or events cannot occur. Such measures include but are not limited to protective circuits and error prevention circuits for safe design, redundant design, and structural design.
- 5,In the event that any or all Winsok power products (including technical data, services) described or contained herein are controlled under any of applicable local export control laws and regulations, such products must not be exported without obtaining the export license from the authorities concerned in accordance with the above law.
- 6, No part of this publication may be reproduced or transmitted in any form or by any means, electronic or mechanical, including photocopying and recording, or any information storage or retrieval system, or otherwise, without the prior written permission of Winsok power Semiconductor CO., LTD.
- 7, Information (including circuit diagrams and circuit parameters) herein is for example only; it is not guaranteed for volume production. Winsok power believes information herein is accurate and reliable, but no guarantees are made or implied regarding its use or any infringements of intellectual property rights or other rights of third parties.
- 8, Any and all information described or contained herein are subject to change without notice due to product/technology improvement, etc. When designing equipment, refer to the "Delivery Specification" for the Winsok power product that you Intend to use.
- 9, this catalog provides information as of Sep.2014. Specifications and information herein are subject to change without notice.