MINIFLEX® 3-BFN L-LK-HD

Mechanical lock, robust design with hold-down feature, long actuator, low profile (Height = 0.9 mm) 0.3 mm pitch, horizontal, backflip

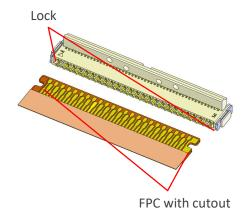
	Product Specifications:				
	Board Pitch (mm)		0.3		
	Wiping Length (mm)		Contact A:0.9		
			Contact B:0.45		
Ī	Size (mm)	Height	0.90 +/- 0.10		
		Width	Formula: Even no pos: 3.0+(0.3*?p).		
			Odd no pos: 2.7+(0.3*?p)		
		Depth	Open:2.55		
			Close:3.5		
Ī	Pin counts	Range	11-57 (odd)		
		Available	11, 40, 45		

Applicable FPC/FFC:		
FPC/FFC Contact Pitch	0.3	
FPC/FFC Contact Point	Top and Bottom	
FPC/FFC Thickness (mm)	0.2 +/- 0.03	



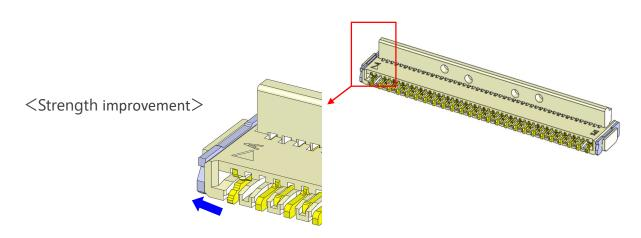
High FPC retention force with additional mechanical lock

FPC retention force comparison (45 p)



	MINIFLEX® 3-BFN L-LK-HD	MINIFLEX® 3-BFN Long		
	20.710 N	15.535 N		
FPC LOCK mechanism maintains high FPC retention force				

Hold down feature improves strength of side wall



Usability for closing actuator without FPC

The connector will still function even if the actuator is accidentally closed without the FPC being inserted after the SMT process

■ Connector will still function reliably (Contact gap graph MINIFLEX® 3-BFN L-HD 51 pins before and after operating actuator without FPC inserted)

0.30mm _						
0.20mm	0.207	0.188	0.187	0.186	0.185	0.185
0.10mm	0.204	0.177	0.176	0.175	0.173	0.173
0.10mm	◆CONTACT			1	1	1
U.UUIIIIII —	Initial	1time	2times	5times	10times	20times

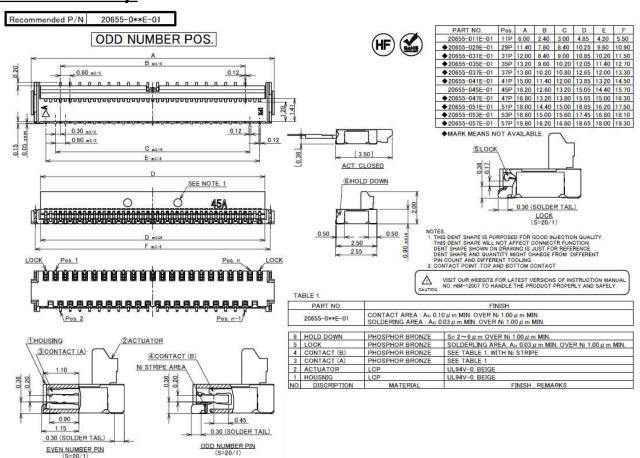
- Insertion force of connector goes up
- Retention force of connector does not change greatly



 $[\]ensuremath{^{*}}$ Please inquire for pin counts not listed or outside of the pin count range.

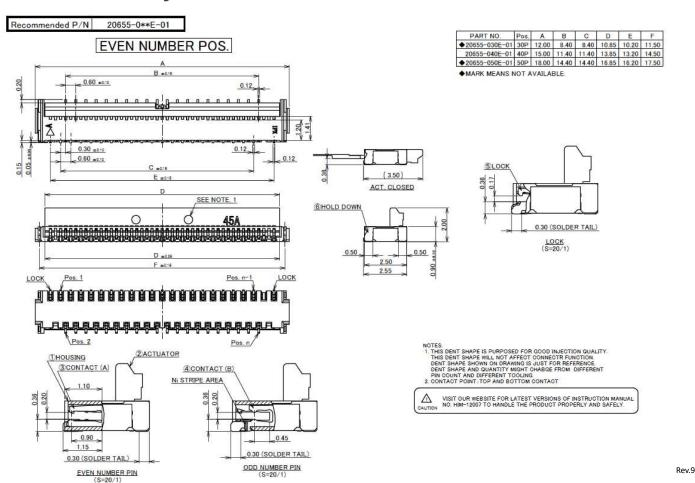
Component Parts Details

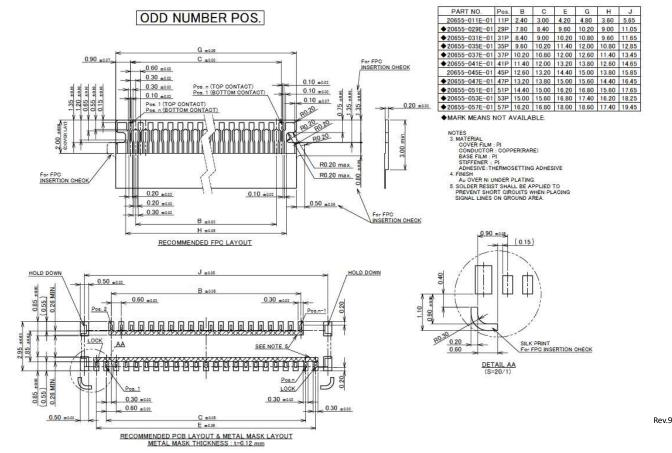
Connector Assembly



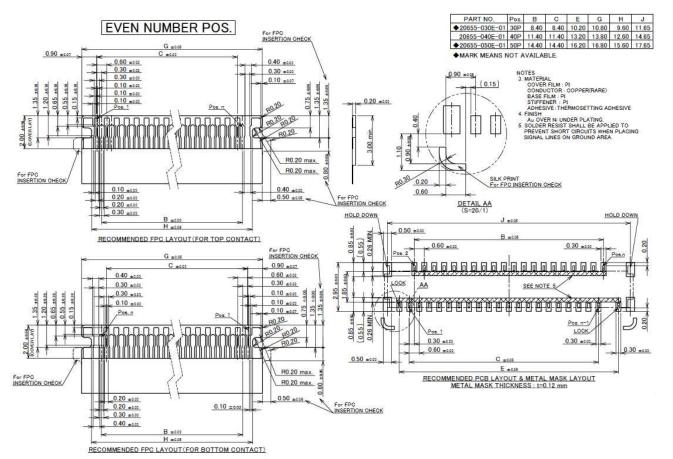


Connector Assembly




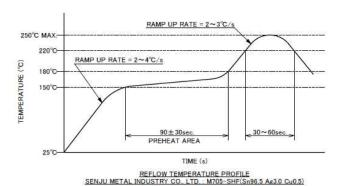


Connector Assembly



Rev.9





Rev.9



Connector Assembly

ITEMS	SPECIFICATION
RATING VOLTAGE	50V AC/DC (PER CONTACT)
RATING AMPERAGE	0.3A DC (PER CONTACT)
OPERATING TEMPERATURE	233~358K(-40°C~85°C)
OPERATING HUMIDITY	20~80%RH (NON-CONDENSING)
CONTACT RESISTANCE	INITIAL: 60mohm MAX. / AFTER TEST: △40mohm MAX.
INSULATION RESISTANCE	100Mohm MIN.
DIELECTRIC WITHSTANDING VOLTAGE	AC250V 1min
DURABILITY	20 CYCLES
ACTUATOR LOCKING FORCE (INITIAL / 20TH CYCLES)	INITIAL / 20 CYCLES 0.21N (21gf) \times (n + 2) MAX.
ACTUATOR UNLOCKING FORCE (INITIAL / 20TH CYCLES)	INITIAL / 20 CYCLES 0.014N (1.4gf) \times (n + 2) MIN.
FPC RETENTION FORCE (INITIAL / AFTER TEST)	INITIAL: 0.13N (13gf) × n + 1.0N MIN. / AFTER TEST: 0.10N (10gf) × n + 1.0N MIN.
COPLANARITY	0.10 MAX.
PRODUCT SPECIFICATION	PRS-2077
TEST REPORT	TR-15027
PACKING STANDARD	PST-15018
INSTRUCTION MANUAL	HIM-12007
APPEARANCE CRITERIA No.	QLS-A***

※ "n" IS THE NUMBER OF PIN

Rev.9





I-PEX, MHF, CABLINE, NOVASTACK, EVAFLEX, MINIFLEX, ISH, IARPB, IASLP, ESTORQ, ISFIT, i-Fit and ZenShield are registered trademarks of I-PEX Inc. Please note that the contents in the catalog might be changed without prior notification. I-PEX Inc. assumes no responsibility for any inaccuracies or obligation to update Information on these documents. Please be sure to read and understand the latest "Precautions for Use" and "Instruction Manual" before you use our products. We shall not be responsible for any defects, damages or troubles in case you use our products without following the precautions for use. Please feel free to contact our sales representatives when you use our products for any applications that require very high reliability and safety, or that relate to human life (ex. nuclear power control, aerospace, transportation, medical equipment, safety equipment etc.).

> Contact your sales representative or more detailed information. www.i-pex.com

