

# APPROVAL SHEET

		issued No. :			
DESCRIPTION  NOMINAL FREG  TAITIEN P/N  TAITIEN MODEL  REVISION	8.00 MHz	SMD 5032 CRYSTAL  8.00 MHz  5032-8.00-8-10-102PB			
IVEAIOIOIA	• -				
DATE	: 06/19/2017				
QA	Checked	Prepared			
CUSTOMER P/N	:				
Customer Signature					
Approved:					
Date:					



## **REVISION HISTORY**

Rev.	Revised Page	Revision Content	Date	Ref. No.	Reviser
01	N/A	InitialReleased	06/29/2016	N/A	YU PING MA



# CONTENT

SPECIFICATIONS	PAGE
ELECTRICAL SPECIFICATIONS	4~5
RECOMMENDED IR REFLOW PROFILE	6
PRODUCT DIMENSIONS	7
PRODUCT IDENTIFICATION (MARKING)	7
PACKAGE INFORMATION	8



### **■ ELECTRICAL SPECIFICATIONS**

	Parameter	Min.	Тур.	Max.	Units	Test Condition
1-1	Nominal Frequency		8.00		MHz	
1-2	Frequency Tolerance.	-10		+10	ppm	at 25°C+/-2°C
1-3	Operating Temperature range	-20		+75	°C	
1-4	Storage Temperature range	-40		+85	°C	
1-5	Temperature Characteristics	-10		+10	ppm	-30°C to +75°C
1-6	Nominal Load Capacitance		8		pF	
1-7	Series Resistance			100	Ω	
1-8	Shunt Capacitance			7	pF	
1-9	Motion Capacitance				fF	
1-10	Motion Inductance				mH	
1-11	Q factor				K	
1-12	Spurious Response				dB	
1-13	Frequency Pull ability				ppm/pF	
1-14	C0/C1 Ratio					
1-15	Aging	-3		+3	ppm/year	
1-16	Insulation Resistance	500	MΩ Min. @ DC1	00V		
1-17	Nominal Drive Level		10		$\mu$ w	into 10Ω
1-18	Dependency Condition				$\mu$ w	
1-19	Drive Level Dependency				Ω	
	Resistance Max. Minus Min.				77	
1-20	Drive Level Dependency				ppm	
1-20	Frequency Max. Minus Min.				ррпп	
1-21	Drive Level Dependency				Ω	
1-21	Resistance Max.				32	



## ■ CUSTOMER SPECIAL REQUIREMENT

2

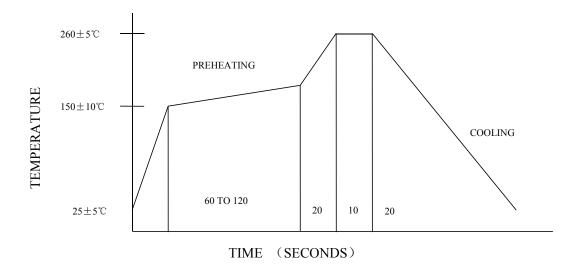
### **■** ENVIRONMENTAL

	Parameter	Reference Std.	Test Condition
3-1 Vibration Test	Vibration Toot	MIL-STD-883 2007 Condition A	10~2000Hz, 1.52mm, 20g, each
	VIDIALION TEST	JESD22-B103 Condition 1	axis for 4 hrs
3-2 Thermal Shock	They made Cheek	MIL-STD-883 1010 Condition B	-55°ℂ, 125°ℂ; soak time is 10
	Thermal Shock	JESD22-A104 Condition B	mins, with total 200 cycles
3-3	Mechanical Shock	MIL-STD-883 2002 Condition B	1500G, half-sine, 0.5ms, each
		JESD22-B104 Condition B	axis for 3 times.



### ■ RECOMMENDED IR REFLOW PROFILE

> IR REFLOW PROFILE OF CERAMIC SMD PRODUCTS FOR Pb FREE PROCESS

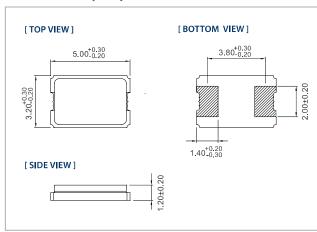




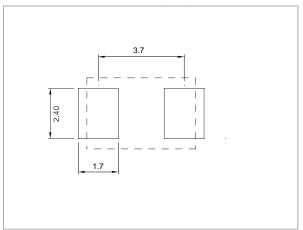
### **■ PRODUCT DIMENSIONS**

#### **DIMENSIONS**

#### **DIMENSION (mm)**

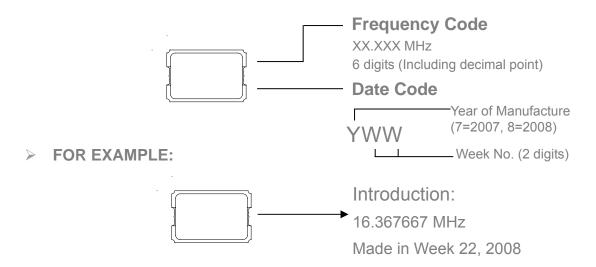


#### **SOLDER PAD LAYOUT (mm)**



## **■ PRODUCT IDENTIFICATION (MARKING)**

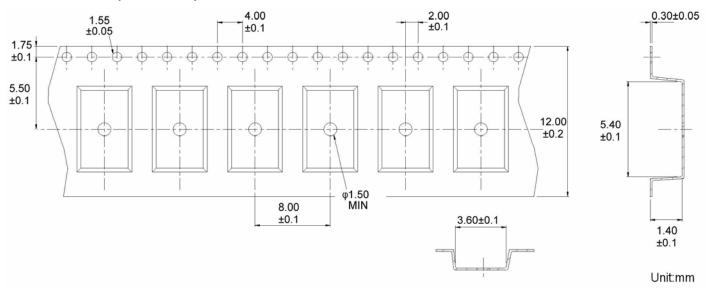
> PROCEDURE: LASER



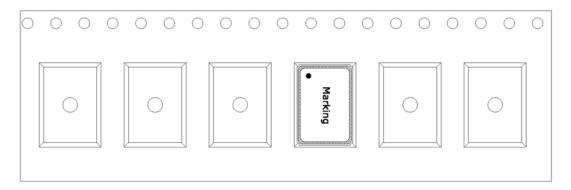


### **■ PACKAGE INFORMATION**

> TAPE (CARRIER) DIMENSIONS



#### > THE DIRECTION OF PACKING



#### > REEL DIMENSIONS

